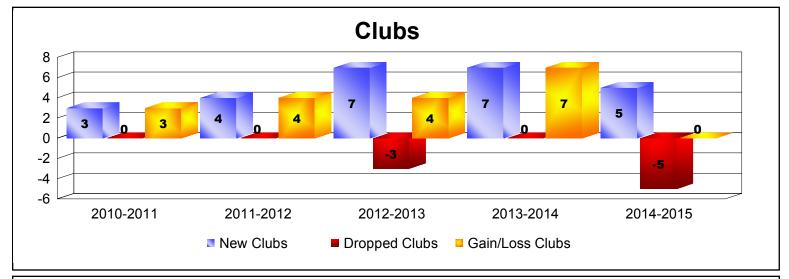
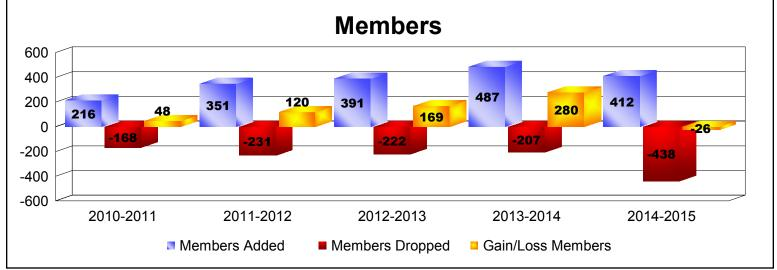
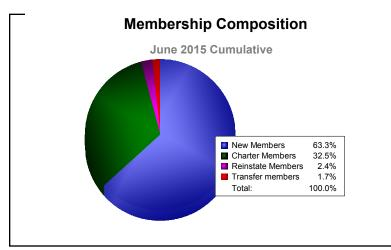
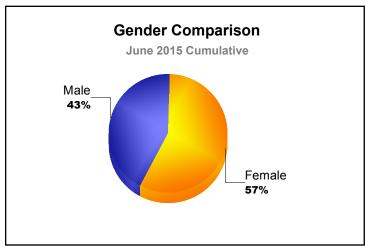
District 307B2 As of June 2015 Cumulative

Year	New Clubs	Dropped Clubs	Gain/ Loss Clubs	New Members	Charter Members	Reinstate Members	Transfer Members	Total Member Added	Total Members Dropped	Gain/ Loss Members
2010-2011	3	0	3	119	69	27	1	216	-168	48
2011-2012	4	0	4	213	105	27	6	351	-231	120
2012-2013	7	-3	4	190	188	7	6	391	-222	169
2013-2014	7	0	7	236	243	6	2	487	-207	280
2014-2015	5	-5	0	261	134	10	7	412	-438	-26
Average	5	-2	4	204	148	15	4	371	-253	118









MBR0065 Page 1 of 1 7/23/2015 9:11:12AM